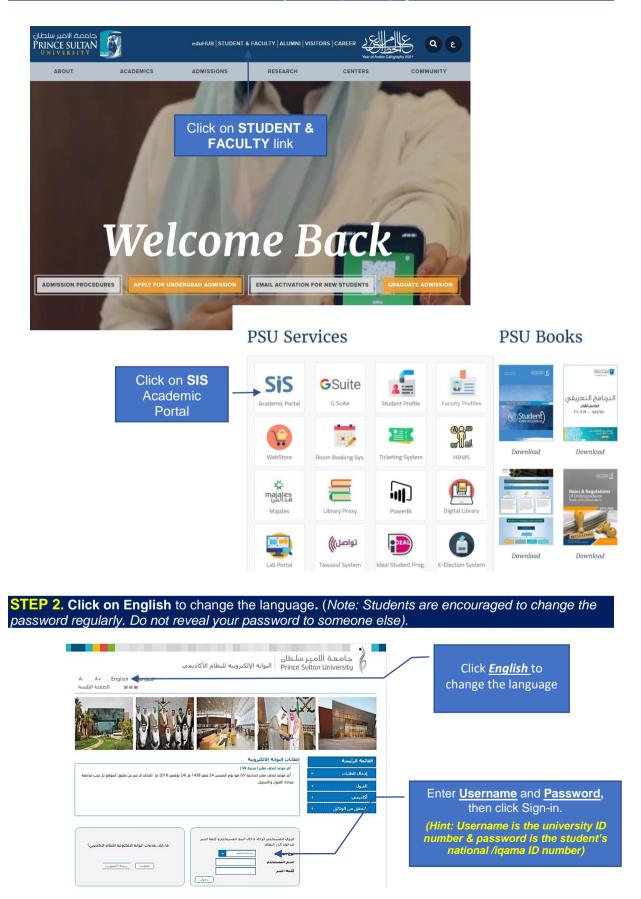
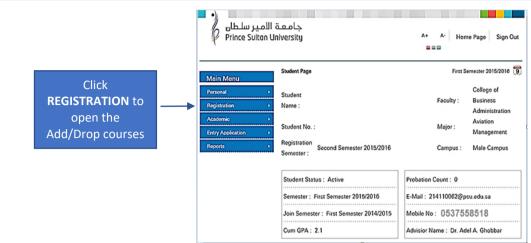
STEPS On How To Register Course(s) Online

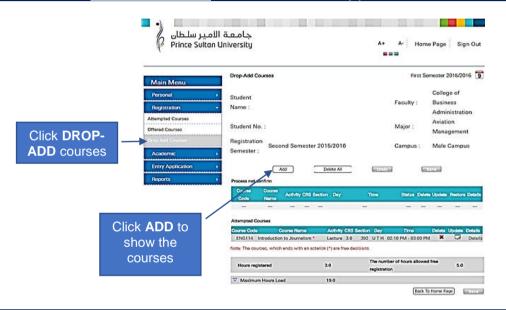
STEP 1. Type <u>http://www.psu.edu.sa</u> on your web browser. The main PSU homepage appears on the screen. *Click on the Student & Faculty* link to open the page.



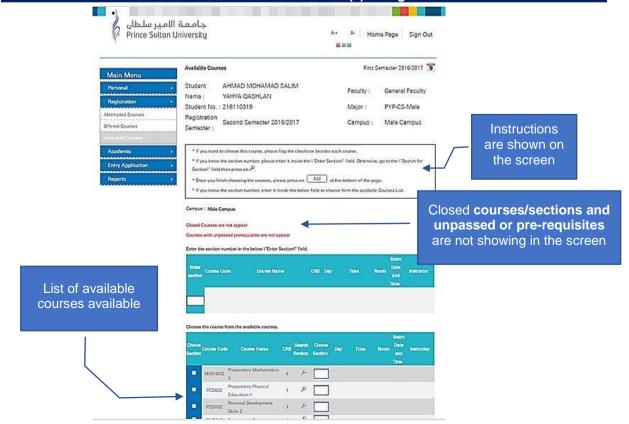
STEP 3. The Student's Academic Portal page.



STEP 4. Click on Drop- Add courses button to add course(s).

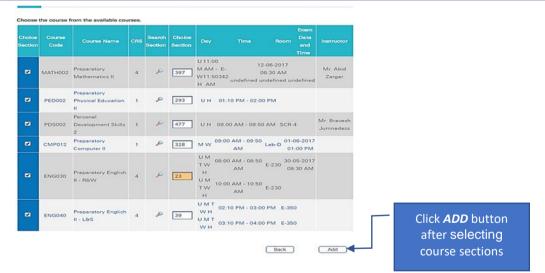


STEP 5. Choose the section from the available course(s) to register.



Choose	the course f	from the available cour	7905.					and Time		th nu	blay the available section then click on the section sumber to add the course ection details (day, time, room, etc.)
Choice Section	Course Code	Course Name	CRS	Search Section	Choice Section	Day	Time	Room Room Time	Instructor		
	MATH002	Preparatory Mathematics II	4	æ	397	U 11:00 M AM - E- V11:5034 H AM	undefini	12-06-2017 08:30 AM id undefined undefined	Mr. Abid Zerger		
	PED002	Preparatory Physical Education II	1	P		Add					
-	PDS002	Personal Development Skills 2	1	۶				of a sections , you car		sections	
•	CMP012	Preparatory Computer II	1	P		293 294	MW	01:10 PM - 02:00 PM 01:10 PM - 02:00 PM			
	ENG030	Preparatory English II - R&W	4	×		295 296	UH MW	02:10 PM - 03:00 PM			
-	ENG040	Preparatory English II + L&S	4	ø		297 298	UH MW	03:10 PM - 04:00 PM 03:10 PM - 04:00 PM			
in Univ	\	Click the c	he	ckbo	x on t			Back	Add		-

STEP 6. Click <u>ADD</u> button to confirm the selected course sections.

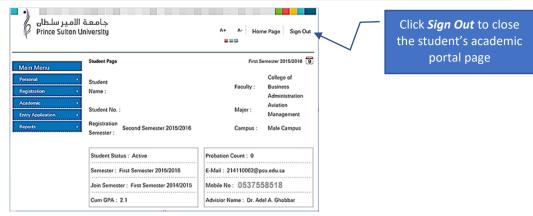


STEP 7. A confirmation page appears to confirm the selected courses.

Main Menu	Drop-Add Courses	First Semester 2016/2017						
Personal Registration Attempted Course Officed Courses Depunder Courses	Student AHMAD MOHAMAD SALIM Name : YAHYA QASHLAN Student No. : 216110319 Registration Second Semester 2016/2017 Semester :	Faculty : General Faculty Major : PYP-CS-Male Campus : Male Campus						
Acedemic Entry Application	The procedures that you had performed till now to record them, press on	The procedures that you had performed till now are correct. If you want Contemport						
Reports	Acd Delete All	Undo						
	Course Code Course Name Activity CRS Section De	Time Status Delete Undate Datalia						
	And a second sec	11:00 AM - 11:50 AM Pending 🗶 🗔 Details						
	PED002 Preparatory Physical Lecture 1.0 293 U H Education II	01:10 PM - 02:00 PM Pending 🗶 📮 Details						
	PDS002 Personal Development Lecture 1.0 477 U H	09:00 AM - 09:50 AM Pending 🗶 🗔 Details						
	CMP012 Preparatory Computer II Lecture 1.0 328 MV UM EN0030 Preparatory English II - Lecture 4.0 23 UM RBW V	00:00 AM - 00:50 AM Pending X Details 10:00 AM - 10:50 AM						
	U M ENG040 Preparatory English II - Lecture 4.0 39 UM LBG WW	02:10 PM - 03:00 PM Pending X Details T 03:10 PM - 04:00 PM						
Click Back Home Page to	Attempted Courses							
return to the Student's	Course Code Course Name Activity CR3 Section Day	Timo Deleto Update Detalla						
homepage	Note: The courses, which ends with an asterick (*) are free decision Hours registered 0.0 After submission, hours total will be 15.0	Hours registered not confirmed 15.0						
	T Maximum Hours Load 15.0							


Click **CONFIRM** button to confirm the selected courses

STEP 8. Click Sign Out to close student's academic portal page.



MODIFY ADD/DROP COURSES ONLINE

Do STEPS 1, 2, 3, 4, and 7 then choose the course to delete or modify.



Then do STEP 8 to sign out the student's academic portal page.